
E Minor Funk Improvisation Ideas

This sheet music is to provide visual guide of the techniques introduced in this video https://youtu.be/cHXN_95QOnU It is not intended as a note for note transcription :)

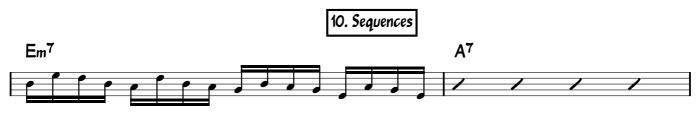




Hit with rootless voicings for thicker sound




Broken chords - practice these to familiarise yourself with strong guidetones



Make a pattern and repeat it up or down the scale (E minor pentatonic in this example)



Move between guide notes with the chromatic scale (semitone movement)



o = Over | u = Under | t = Target Note


Approach a target note by going over and under - it's a good way to stop yourself just going up and down scales There are many different combinations but concept is the same

```
13. V Minor Pentatonic Scale
```



B Minor Pentatonic

Creates an open suspended sound as there is no minor 3rd note



When building a solo it helps to think of a structure. Start simple and include a lot of space and gradually build up using the techniques in this lesson

For example - divide the solo into 4 parts:

1. Tease with simplicity and space - call and response phrases

2. Increase texture with double stops and harmonic intervals, reduce space between phrases

3. Extend the lines with chromaticism, enclosures and playing outside

4. Thicken texture with octaves + Rootless voicings and parallel chords - rhythm 'shred patterns' and finishing statement